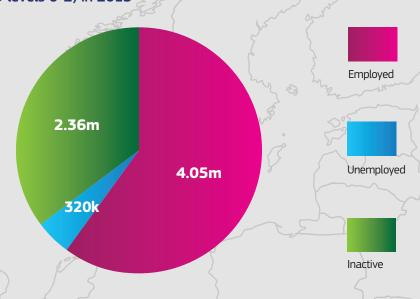


## Adult skills: United Kingdom

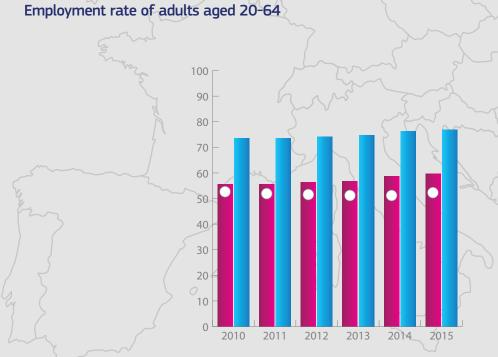


Work status of adults aged 25-64 with less than primary, primary and lower secondary education (ISCED levels 0-2) in 2015



Source: Eurostat (lfsa\_egaed, lfsa\_urgaed, lfsa\_agaed, lfsa\_igaed)

Source: Eurostat (lfsa\_ergaed)



Low qualified adults (ISCED levels 0-2)

All levels (all ISCED 2011 levels)

EU average, low qualified adults (ISCED levels 0-2)



## Adult learning participation rates (aged 25-64)





Low qualified adults (ISCED levels 0-2)



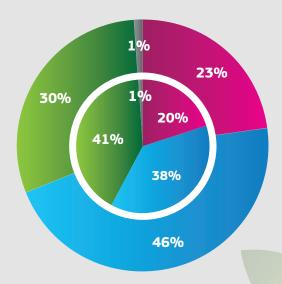
All levels (all ISCED 2011 levels)



EU average, low qualified adults (ISCED levels 0-2)

Source: Eurostat (trng\_lfse\_01)

## Proportion of adults (aged 25-64) with different levels of educational attainment





Less than primary, primary and lower secondary education (ISCED levels 0-2)



Upper secondary and post-secondary non-tertiary education (ISCED levels 3 and 4)



Tertiary education (ISCED levels 5-8)



Data unavailable

Outer Pie EU average 2015

Inner Pie UK 2015

Source: Labour Force Survey, Eurostat 2016