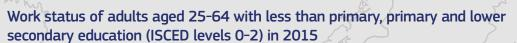
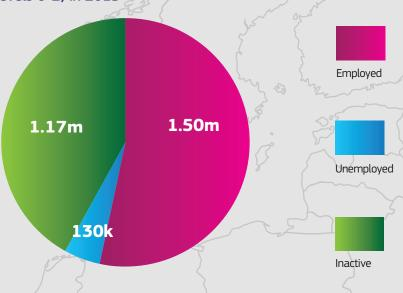
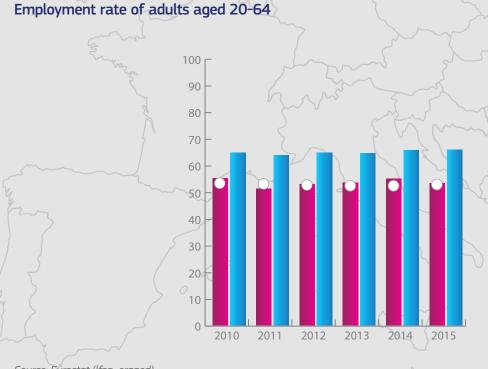


Adult skills: Romania





Source: Eurostat (lfsa_egaed, lfsa_urgaed, lfsa_agaed, lfsa_igaed)



Low qualified adults (ISCED levels 0-2)

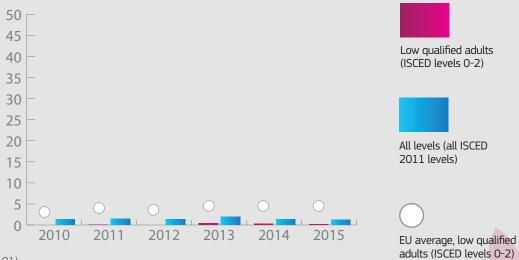
W ____

All levels (all ISCED 2011 levels)

EU average, low qualified adults (ISCED levels 0-2)



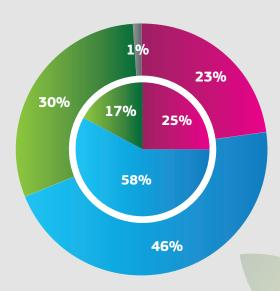
Adult learning participation rates (aged 25-64)



Source: Eurostat (trng_lfse_01)

Explanatory note: Data unavailable for low qualified adults (ISCED levels 0-2) in 2010 and 2012

Educational attainment levels - participation rates of adults (aged 25 to 64) in 2015



Less than primary, primary and lower secondary education (ISCED levels 0-2)



Upper secondary and post-secondary non-tertiary education (ISCED levels 3 and 4)



Tertiary education (ISCED levels 5-8)



Data unavailable

Outer Pie EU average 2015

Inner Pie RO 2015

Source: Labour Force Survey, Eurostat 2016