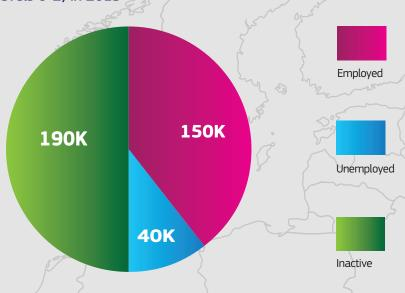


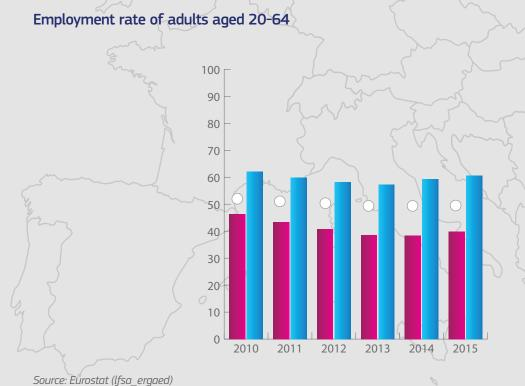
Adult skills: Croatia



Work status of adults aged 25-64 with less than primary, primary and lower secondary education (ISCED levels 0-2) in 2015



Source: Eurostat (Ifsa_egaed, Ifsa_urgaed, Ifsa_agaed, Ifsa_igaed)



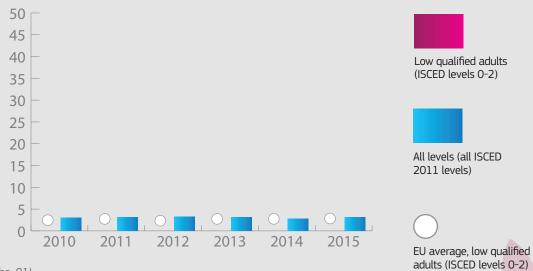


All levels (all ISCED 2011 levels)

EU average, low qualified adults (ISCED levels 0-2)

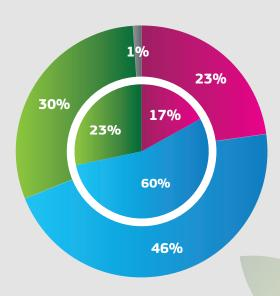


Adult learning participation rates (aged 25-64)



Source: Eurostat (trng_lfse_01) Explanatory note: Data unavailable for low qualified adults (ISCED levels 0-2)

Proportion of adults (aged 25-64) with different levels of educational attainment



Source: Labour Force Survey, Eurostat 2016



Less than primary, primary and lower secondary education (ISCED levels 0-2)



Upper secondary and post-secondary non-tertiary education (ISCED levels 3 and 4)



Tertiary education (ISCED levels 5-8)



Data unavailable

Outer Pie EU average 2015

Inner Pie HR 2015