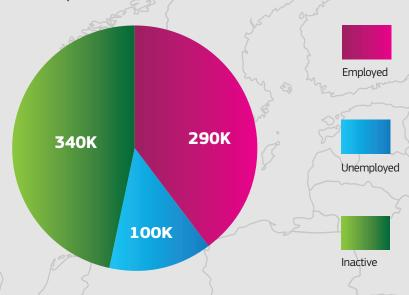
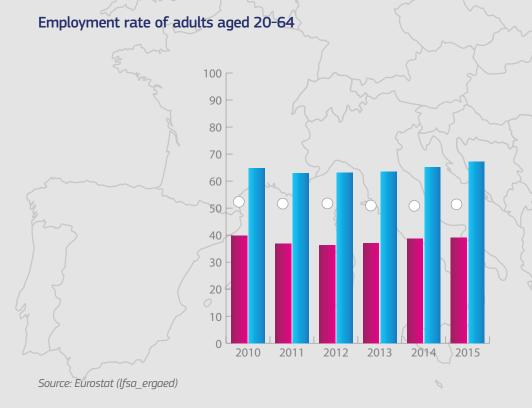


## Adult skills: Bulgaria

Work status of adults aged 25-64 with less than primary, primary and lower secondary education (ISCED levels 0-2) in 2015



Source: Eurostat (lfsa\_egaed, lfsa\_urgaed, lfsa\_agaed, lfsa\_igaed)



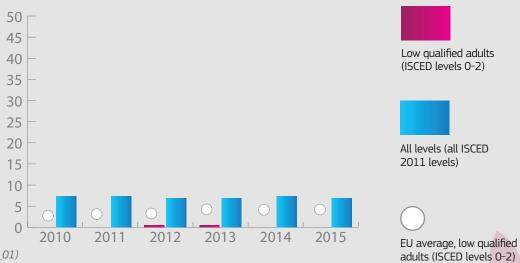




EU average, low qualified adults (ISCED levels 0-2)



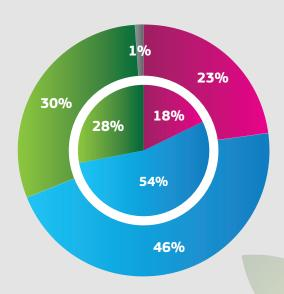
## Adult learning participation rates (aged 25-64)



Source: Eurostat (trng\_lfse\_01)

Explanatory note: Data unavailable for low qualified adults (ISCED levels 0-2) 2010-2011 and 2014-2015

Proportion of adults (aged 25-64) with different levels of educational attainment



Less than primary, primary and lower secondary education (ISCED levels 0-2)



Upper secondary and post-secondary non-tertiary education (ISCED levels 3 and 4)



Tertiary education (ISCED levels 5-8)



Data unavailable

Outer Pie EU average 2015

Inner Pie BG 2015

Source: Labour Force Survey, Eurostat 2016